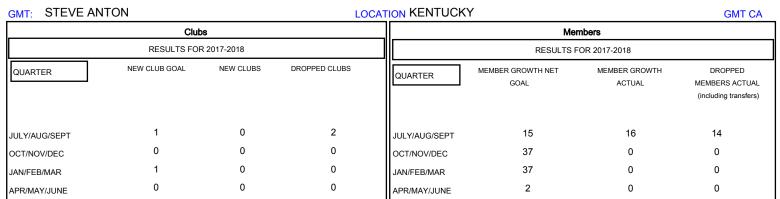
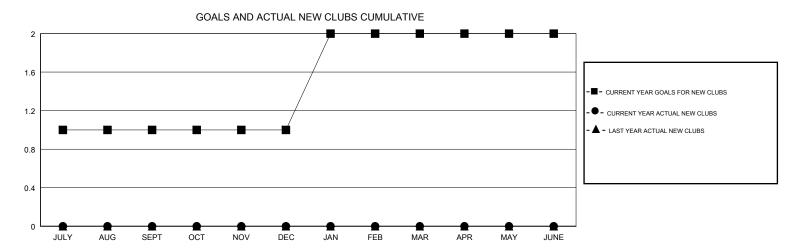


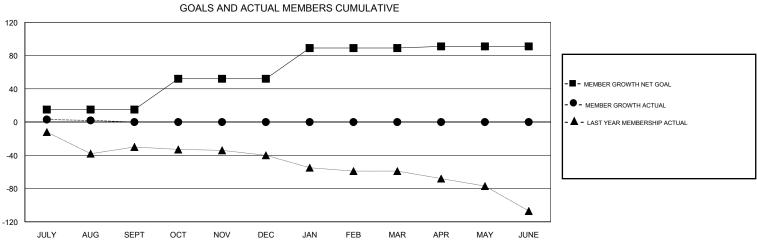
MONTHLY MEMBERSHIP PROGRESS REPORT

District 43 E

Results as of: 08/31/2017







DROPPED CLUBS: 2		8 CLUBS OF 35 ADDED 1 OR MORE NEW MEMBERS	GENDER DISTRIBUTION MALE 647 (71.97%) FEMALE 252 (28.03%)	
DROPPED MEMBERS			Women Percentage Fiscal Year Goal: 3%	
DECEASED	4	CLICK HERE FOR CUMULATIVE MEMBERSHIP DATA	TOTAL FAMILY UNIT MEMBERS	206
CLUB CANCELLED	0		FAMILY MEMBERS PAYING HALF	105
OTHER	10		DUES	103
TOTAL	14			